


New World Development Company Limited

FY2016 ANNUAL RESULTS | 21 SEP 2016



#### **DISCLAIMER - IMPORTANT NOTICE**

The information contained in these materials is intended for reference and general information purposes only. Neither the information nor any opinion contained in these materials constitutes an offer or advice, or a solicitation, recommendation or suggestion by New World Development Company Limited ("NWD") or its subsidiaries, associated or affiliated companies, or any of their respective directors, employees, agents, representatives or associates to buy or sell or otherwise deal in any investment products, securities, futures, options or other financial products and instruments (whether as principal or agent) or the provision of any investment advice or securities related services. Readers of these materials must, and agree that they will, make their own investment decisions based on their specific investment objectives and financial positions, and using such independent advisors as they believe necessary or appropriate.

NWD, its subsidiaries, associated or affiliated companies or any of their respective directors, employees, agents, representatives or associates cannot and does not represent, warrant or guarantee the accuracy, validity, timeliness, completeness, reliability or otherwise of any information contained in these materials. NWD, its subsidiaries, associated or affiliated companies or any of their respective directors, employees, agents, representatives or associates expressly excludes and disclaims any conditions or representations or warranties of merchantability or fitness for a particular purpose or duties of care or otherwise regarding the information. All information is provided on an "as is" basis, and is subject to change without prior notice.

In no event will NWD, its subsidiaries, associated or affiliated companies or any of their respective directors, employees, agents, representatives or associates be responsible or liable for damages of whatever kind or nature (whether based on contract, tort or otherwise, and whether direct, indirect, special, consequential, incidental or otherwise) resulting from access to or use of any information contained in these materials including (without limitation) damages resulting from the act or omission of any third party, even if NWD, its subsidiaries, associated or affiliated companies or any of their respective directors, employees, agents, representatives or associates has been advised of the possibility thereof.

NWD, its subsidiaries, associated or affiliated companies or any of their respective directors, employees, agents, representatives or associates is not responsible for the information contained in these materials which are provided by other third party. Access to and use of such information is at the user's own risk and subject to any terms and conditions applicable to such access/use. NWD, its subsidiaries, associated or affiliated companies or any of their respective directors, employees, agents, representatives or associates is not responsible for any losses or damage caused by any defects or omissions that may exist in the services, information or other content provided by such other third party, whether actual, alleged, consequential, punitive, or otherwise. NWD, its subsidiaries, associated or affiliated companies or any of their respective directors, employees, agents, representatives or associates makes no guarantees or representations or warranties as to, and shall have no responsibility or liability for, any content provided by any third party or have any responsibility or liability for, including without limitation, the accuracy, subject matter, quality or timeliness of any such content.

By participating in this Presentation or by accepting any copy of the slides presented, you agree to be bound by the foregoing limitations.



<sup>\*</sup> The percentage of interest held by the Group as at 30 June 2016

\*\* NWCL has become the Group indirect wholly-owned subsidiary after
the completion of privatisation on 3 Aug 2016. As at 30 June 2016,
the percentage interest held by the Group is 99.6%

Department store in Mainland China



#### **FINANCIALS**

- Financial position: 38.4% net gearing; HK\$55.2 bn consolidated cash on hand & bank balances
- Stable resources: HK\$14.5 bn undrawn line + MTN program of NWD in place (un-utilised US\$1.4 bn)
- Full-year dividend HK\$0.44 per share, up 5%

## PROPERTY DEVELOPMENT

- Robust execution in property sales with unique saleable resources
- New projects to be launched: around 2,500 units available
- Reasonable gross margin: over 20% in HK property development segment

## **LANDBANK**

- Proactive management across various channels in place with proven track record
- Important step forwarded to unlock farmland hidden value

## **PROPERTY INVESTMENT**

- Defensive portfolio: stable contribution from offices in Central and regional retail malls
- Unique & pioneered concepts to capture opportunities of changing consumption behavior : K11& D PARK
- New World Centre redevelopment: a GFA of 3 mil sq ft complex

## **CHINA STRATEGIES**

- Revamp our China property flagship NWCL, to bring out its potentials and hidden values

#### **OTHER ENHANCEMENTS**

- Enhancement in efficiency through on-going streamlining on the Group's structure and crystalising values within the Group
- Better use of resources: synergies of VIP members within the Group



Results summary (HK\$ million)	FY2016	FY2015
Revenues	59,570.0	55,245.0
Profit attributable to shareholders*	8,666.3	19,112.0
Underlying profits	9,662.2	6,770.0

Dividend (HK\$)	FY2016	FY2015
Interim	0.13	0.12
Final	0.31	0.30
Full-year	0.44	0.42

Financial position (HK\$ million)	As at 30 Jun 2016	As at 31 Dec 2015
Cash & bank balances	55,170.8	64,698.5
Net debt	77,048.8	68,162.7
Net gearing (%)	38.4%	31.4%

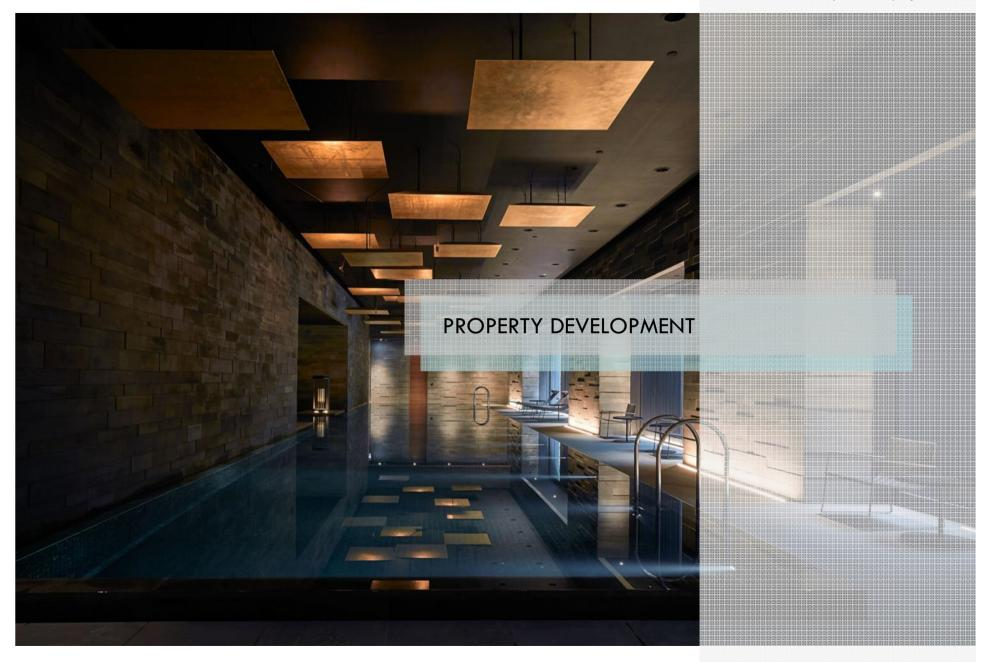
<sup>\*</sup> The drop was mainly due to 1) disposal gain of 50% interest of three HK hotels to ADIA recorded in FY2015; 2) RMB depreciation led to the net exchange loss recorded in FY2016

# STREAMLINING BUSINESSES TO ENHANCE EFFICIENCY

## **Key corporate events**

- Privatisation of NWCL
- Disposal of logistics centre in Kwai Chung
- Disposal of fixed line business
- China non-core asset disposals
- Disposal of hotel management business
- Hotel deal with ADIA & enhancement in hotel platform
- Disposal of mobile business
- Disposal of non-core investment properties







# Attributable contracted sales

Period

Sales proceeds (HK\$)

FY2016

2015.7.1 - 2016.6.30

6.6 billion

FY2017

2016.7.1 - 2016.9.18

3.4 billion

CY2016

2016.1.1 - 2016.9.18

7.1 billion

# 6 projects launched in FY2016

THE PARKHILL (柏喬)

DOUBLE COVE GRANDVIEW (迎海・駿岸)

55 CONDUIT ROAD (璈珀)

SKYPARK

DOUBLE COVE SUMMIT (迎海・御峰)

BOHEMIAN HOUSE (瑧璈)





# **Upcoming major new launches**

Name	Location	No of units
THE PAVILIA BAY (柏傲灣)	Tsuen Wan	983
Sai Yuen Lane Project	Western District	250
MOUNT PAVILIA (傲瀧)	Clear Water Bay	680
Heung Sze Wui Rd Project	Tuen Mun	100
Park Villa (柏巒)	Yuen Long	51
New launches		2,064
Inventory – NWD project as at 18 Sep 2016		63
Inventory – JV project as at 18 Sep 2016		379
Total units available		2,506

# PROVEN TRACK RECORD IN HK LANDBANKING





## **URA** tender awarded

Kowloon City Rd/ Sheung Heung Rd Project

NWD

Attri GFA added/ sq ft

100%

111,730

# Old building ownership fully consolidated

4A-4P Seymour Road, Mid Levels

NWD

Attri GFA added/ sq ft

35%

165,265

## Ongoing old building acquisition

74-74C Waterloo Rd & 15-25 Yau Moon St, Ho Man Tin

NWD

Attri GFA added/ sq ft

51%

43,583

# Farmland conversion completed

YLTL 524, Yuen Long

NWD

Attri GFA added/ sq ft

21%

35,914


YLTL 527, Yuen Long (through arbitration)

<u>NWD</u>

Attri GFA added/ sq ft

21%

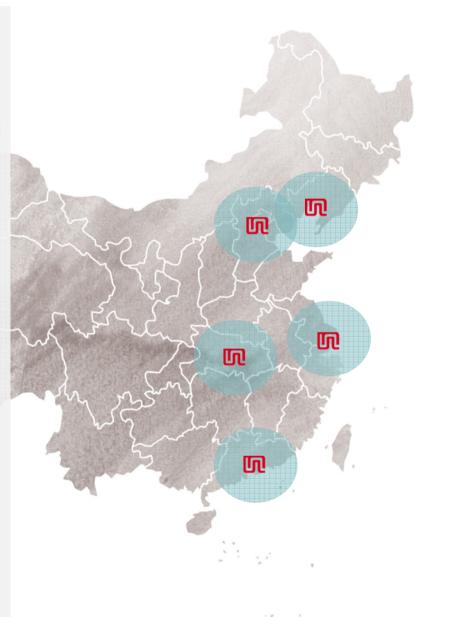
4,499






# Landbank in Mainland China

Region	Development Property landbank	Completed Investment Properties
GFA/ mil sq m	10.98	2.17
Guangzhou — Shenzhen — Foshan	27%	20%
Wuhan	11%	11%
Shanghai — Ningbo — Hangzhou	6%	10%
Beijing — Tianjian — Hebei	12%	30%
Northeast	26%	14%
Others	18%	15%
Total	100%	100%



16,937



# Property sales and completion in Mainland ChinaFY2016FY2015Contracted SalesRMB bn22.915.4Gross Margin%3942

18,172

RMB/sqm

ASP

Contracted sales		
Region	% as of total sales proceeds	
Guangzhou – Shenzhen – Foshan	54%	
Wuhan	9%	
Shanghai — Ningbo — Hangzhou	5%	
Beijing — Tianjian — Hebei	11%	
Northeast	10%	
Others	11%	
<u>Total</u>	100%	



Office	Occupancy
New World Tower, Central	99%
Manning House, Central	98%
Mall	
HK K11, TST	100%
D • PARK, Tsuen Wan*	92%
Pearl City, Causeway Bay	100%
Telford Plaza, Kowloon Bay	99%
POPCORN II, Tseung Kwan O	99%

<sup>\*</sup> Under final phase of renovation in FY2016

# HK gross rental income up 6%

## Office

- Positive rental reversion in our Central office towers

## Mall

- Strong performance in K11, TST
  - Positive growth in rental income
  - Average footfall 1.4 mil per month
- Resilient performance in regional mall
  - Positive rental income growth in D PARK
  - Average footfall 2.4 mil per month

# Street shop

- Under pressure, especially in prime tourist areas





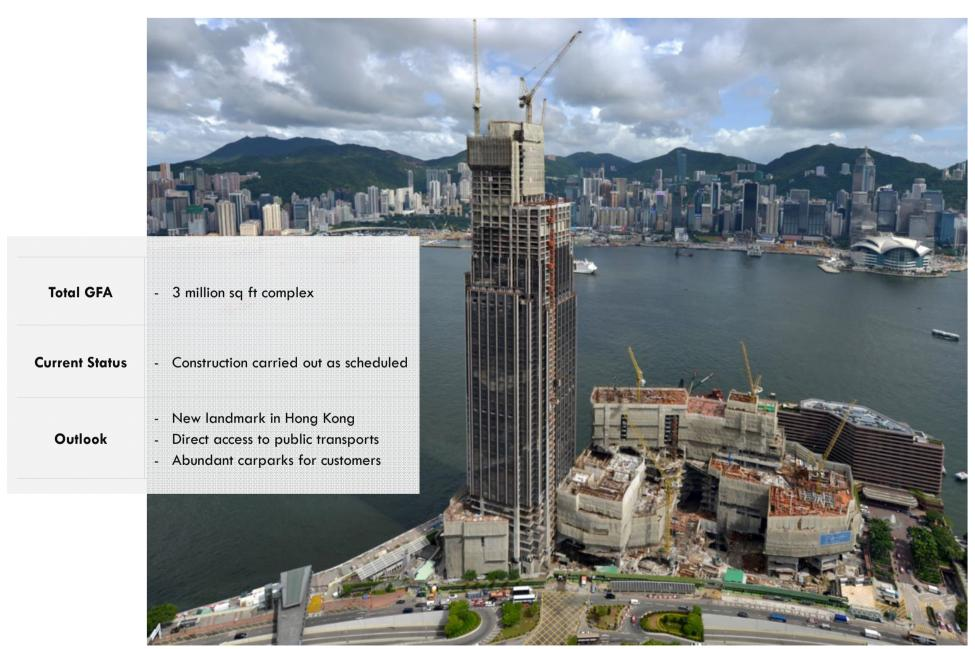
# Shanghai K11

- The revolutionary formation of the world's first museum retail concept by K11, creating new consumption experience and brand equity
- Sustainable "Art x Commerce" K11 business model, creating a museum retail concepts, office and residences in Greater China
- **2016**: One for fashion and photography lovers, BAGISM is an exhibition of over 300 handbags dating from 400 years ago to the present day
- **2015**: An exhibition partnership with Gala-Salvador Dalí Foundation, which had culminated in the first exhibition of the Spanish surrealist in China since 2001
- 2014: The first ever exhibition of Claude Monet in China was held





# **UPCOMING CATALYST - NEW WORLD CENTRE REDEVELOPMENT**



## Strategy

- Actively review the asset portfolio to unlock value
- Enhancement in geographic mix, especially in those cities with enormous potential

## Strategic move

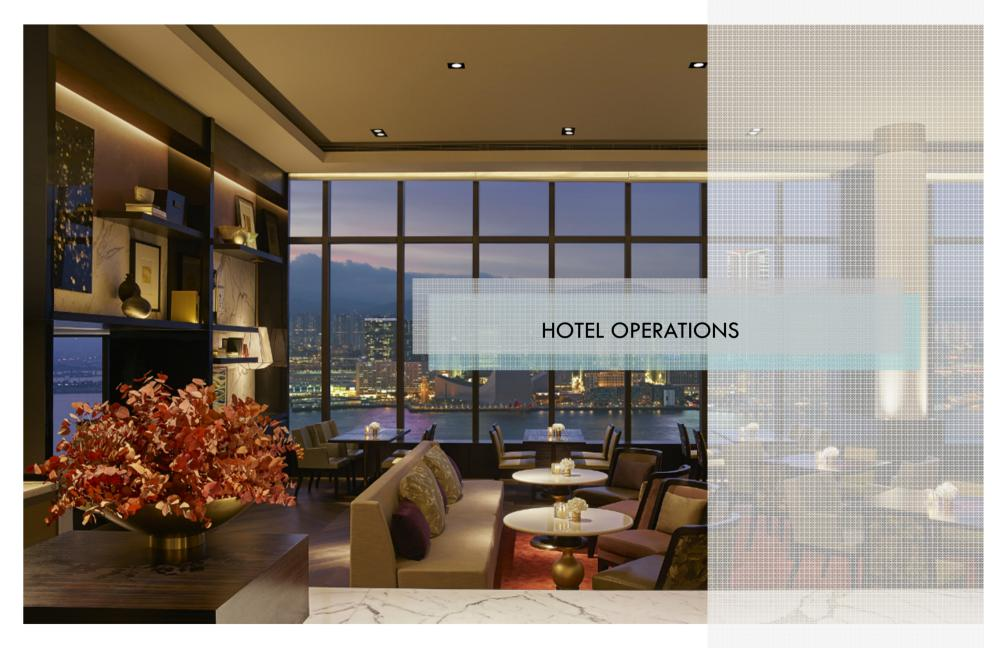
- 4Q 2015: Sold 5 non-core assets for RMB21 bn
- 3Q 2016:
  Acquired 1 prominent site with huge potential at RMB4.2 bn



# Qianhai Guiwan project


- NWD 30%; CTFE 70%
- designated for commercial use (major usage is office)
- permissible total GFA of 170,000 sq m
- Shall be sold one-off to a foreign financial institution listed in Fortune 500 in 2015
  - (1) GFA of 45,000 sq m to 55,000 sq m of the office, and
  - (2) GFA not more than 1,000 sq m of retail
- The Group is in proactive negotiation with potential buyers





# **HOTEL OPERATIONS – CRYSTALISING VALUES**





Location	No of hotels	
Hong Kong	6	
China	8	
SE Asia	3	
Total	17	

Hotels/ FY2016	Location	Total room	Occupancy (%)	ADR (HK\$)
GRAND HYATT HONG KONG*	Wanchai	545	64	3,100
RENAISSANCE HARBOURVIEW**	Wanchai	861	78	2,000
HYATT REGENCY TST	TST	381	88	1,900
HYATT REGENCY SHA TIN	Sha Tin	559	79	1,300
PENTAHOTEL KOWLOON	Kln East	695	79	600

<sup>\*</sup> Under major renovation: Guestroom and Grand Café

<sup>\*\*</sup> Under renovation: Lobby Lounge and lobby ceiling

## **MACRO ECONOMY**

- Slower and uneven economic growth around the world will be the major challenges
- Speculation on US interest rate hike might create ripples
- China economic rebalancing and RMB currency outlook

## NWD

- Continue to uplift the value of the New World brand in Hong Kong and Mainland China
- Adhering to the key strategy of structure & resources optimisation, and strengthening internal synergy to further enhance our competitiveness

